CKL-H Financially Assisted Waiting List

Information Report to Council

March 2019





Topic Areas

- Background: responsibility, programs, supply
- List: who can apply and how, numbers, why they are applying and where they live now
- Supply versus Demand: turnover, waiting times

Provincial Responsibility

- City of Kawartha is "Service Manager" for housing and homelessness for an area that includes:
 - City of Kawartha Lakes
 - County of Haliburton
- Responsible to administer a centralized waiting list for all transferred rent geared to income units
- Service levels to maintain 871 rent geared to income units

Transferred Rent Geared to Income Units

- Transferred providers include
 - KLH Housing Corp
 - Neighbourhood Housing in Lindsay
 - Fenelon Area Independent Living Association
 - Staanworth Non Profit Housing Corporation
 - Haliburton Community Housing Corporation
 - Monmouth Township Non Profit Housing Corporation
- Commercial Rent Supplement
- Housing providers market units administered independently

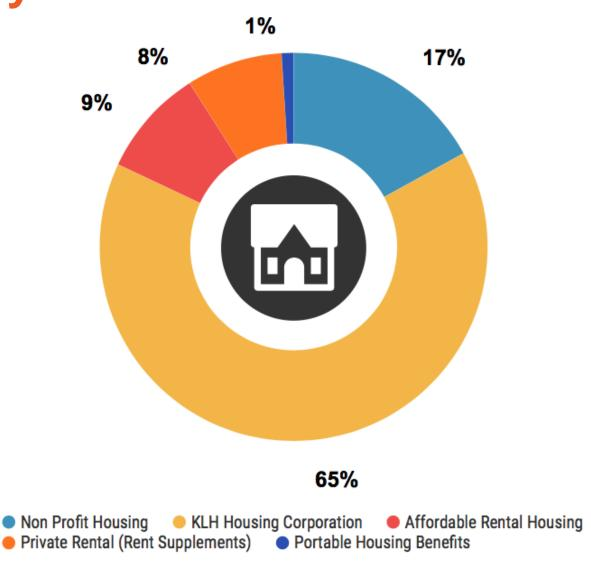
Additional Units & Programs

- Local decision to include other programs and housing providers who have accessed funding
 - New developments by KLH Housing Corp
 - FAILA, 2007
 - Kawartha Lakes Haliburton Mental Health Services (KLHMHS)
 - Village Housing
 - Private landlords in receipt of rent supplement
 - Options for portable housing benefits

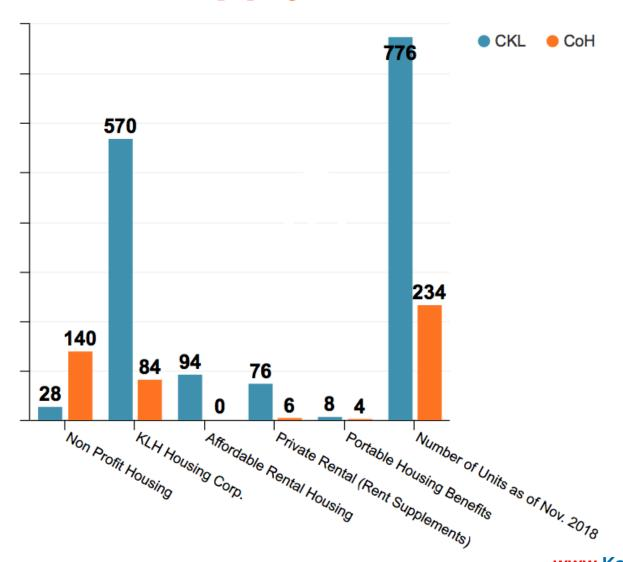
Programs

- 1. Rent Geared to Income (RGI) Program 30% gross income calculation
- 2. Rent Supplement Program (RS) RGI program within a market rent unit
- 3. Affordable Housing Program (AHP) units built at 80% average market rent
- 4. Housing Allowance Program (HAP) allowance within an AHP unit
- Portable Housing Benefit (PHB) calculated benefit similar to RGI which applicant can use in the private market

Supply



Location of Supply



Eligibility

Eligibility

- Citizenship
- No arrears owed to other housing providers
- Not been found guilty of RGI misrepresentation by the Ontario Landlord and Tenant Board
- Once offered housing have income at or below the household income limits



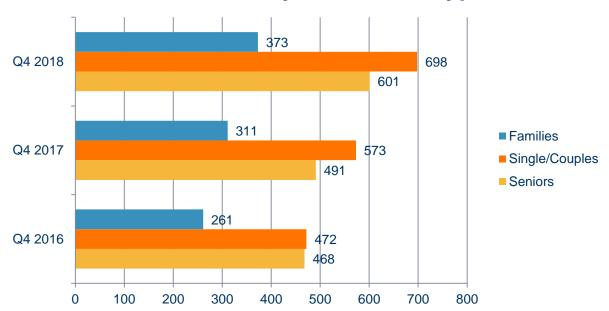
Application

- Households identified within three categories
 - Seniors (defined as 60+)
 - Households who are not seniors and are without dependents
 - Households who are not seniors and have dependents
- Can choose the property where they want to live
 - As many selections as they wish as long as they meet occupancy and type criteria (for example a non senior couldn't apply for a senior property, one person household only qualifies for one bedroom, etc.)
- Victims of domestic violence or human trafficking have priority over all others
- Balance of the list is in chronological date order

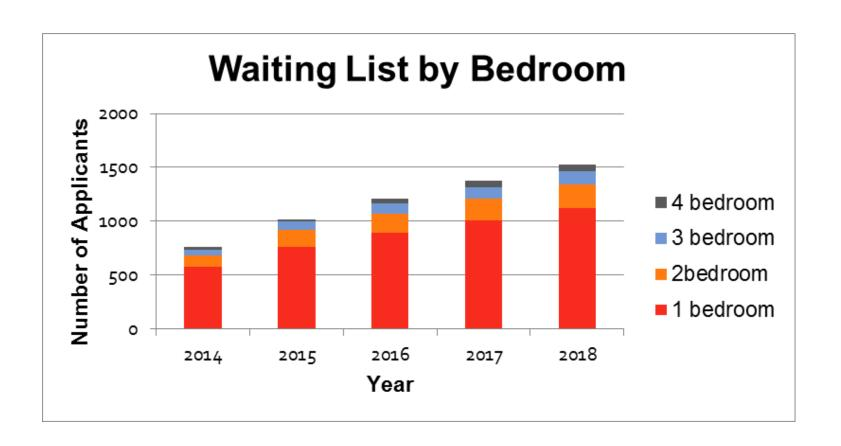
Waiting List by Demographics

- Almost 1,700 unique households
- 375% increase since 2013

Breakdown By Household Type



Waiting List by Bedroom Size

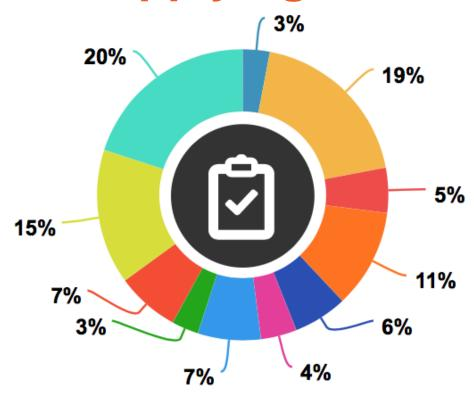


Who is Applying

Total Waitlist	Senior	No Dependents	With Dependents	Total	Percentage of Total
Kawartha Lakes	305	480	235	1020	60%
Haliburton County	166	120	51	337	20%
Other	128	116	96	340	20%
Total	599	716	382	1697	
Percentage of Total	35%	42%	23%		



Reasons for Applying

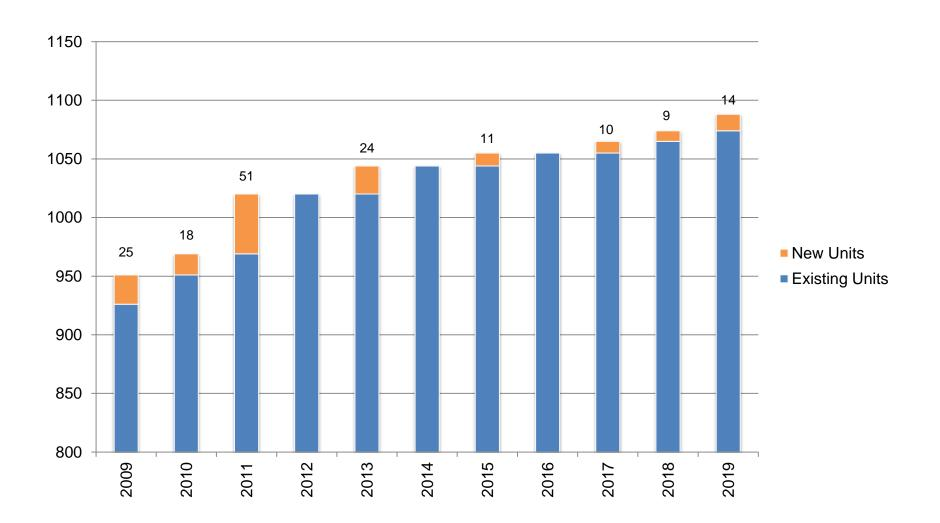


- Living at ShelterLiving with Friends and/or Family
- Housing in Need of RepairRent unaffordable
- Wish to be closer to support service and/or hospital
 Being evicted
- Wish to move closer to family
- In financially assisted housing, but want to move
- Wish to move to a different communityPlanning for the Future
- Other

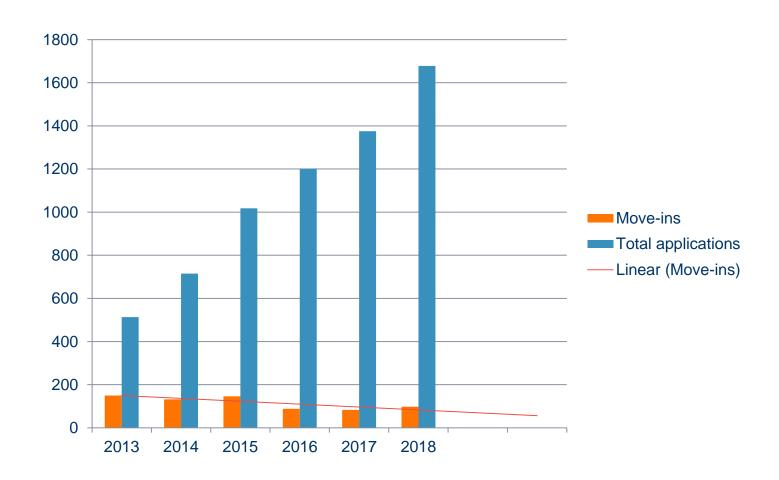
*Other reasons:

- -Unable to maintain own home
- -Fleeing an abusive relationship
- -Family breakdown
- -Requires accessible housing
- -Safety concerns

Increase in Supply



Waiting List versus Turnover



Wait Times

Trend over the past four years: time established by looking at the actual wait time of those housed

Unit Size	All - Wait time for most applicants (years)	Haliburton - Wait time for most applicants (years)	Lindsay - Wait time for most applicants (years)	Kawartha Lakes (not Lindsay) - Wait time for most applicants (years)
1 bedroom	4.64	3.61	5.23	3.40
2 bedroom	4.01	2.78	4.11	1.58
3 bedroom	3.60	1.29	3.61	N/A
4 bedroom	1.13	1.13	N/A	N/A
Bachelor	4.56	N/A	4.56	N/A
Total	4.30	3.58	4.83	3.39

Households who apply today may wait as long as 7 years

Conclusion

- Assist council to understand local needs
- Requirement to renew the 10 Year Housing & Homelessness Plan
- New plan must include housing targets
- Targets must consider the waiting list
- Renewed 10 Year Plan for consideration in June

Questions?